

All for the "working people".

# Human Assist Guide

CKD Corporation

# Choose from a variety of work situations



Low load



Compact Arm

### **CAW Series**

Easy to handle with one hand For repeated tool operation

Catalog No. CC-1613A





PowerArm

## **PAW Series**

Highly rigid and compact

For complex work such as inversions

Catalog No. CC-1418A



High load

Balance cylinder

# **BBS Series**

Simple and safe
Can be installed on any
customer's equipment

Catalog No. CC-1212A

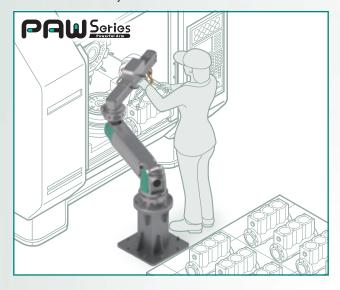


Simple

# **Case Study**

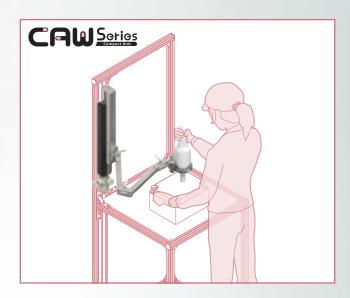
#### **PAW Series**

To transfer heavy workpieces from workbench to conveyor for workpiece removal and attachment from machine tool frontage or in narrow assembly areas.




#### **CAW Series**

To reduce the burden on shoulders, arms, and wrists during tightening work such as air impact and nutrunners



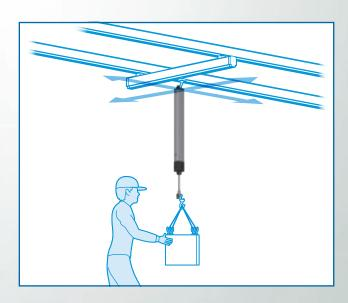
#### **FAW Series**

To transfer cardboard boxes and material bags from pallets to a conveyor in a work area with low ceilings.



#### **BBS Series**

To transport heavy objects far away in a large work area.



The goods and/or their replicas, the technology and/or software found in this catalog are subject to complementary export regulations by Foreign Exchange and Foreign Trade Law of Japan. The law requires a license from Ministry of Economy, Trade and Industry to export them.

# **CKD** Corporation

[Website] https://www.ckd.co.jp/en/

Head Office • Plant Tokyo Office

Osaka Office

2-250, Ouji, Komaki, Aichi 485-8551 4F, Bunkahousou Media Plus, 1-31-1, Hamamatsu-cho, Minato-ku, Tokyo 105-0013

Minato-ku, Tokyo 105-0013 6F, PMO EX Shin-Osaka, 4-2-10 Miyahara, Yodogawa-ku, Osaka 532-0003 TEL(0568)77-1111 FAX(0568)77-1123 TEL(03)5402-3620 FAX(03)5402-0120

TEL(06)6396-9630 FAX(06)6396-9631